
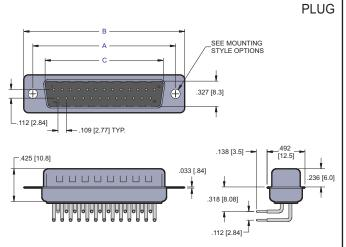
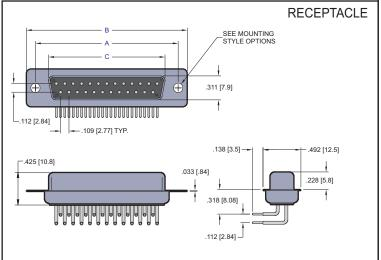
8000 D-Subminiature, 0.318"[8.08] Right Angle









PLUG

	CONTACTS	Α	В	С
Ì	09		1.213 [30.80]	
	15	1.312 [33.32]	1.543 [39.20]	0.994 [25.25]
١	25	1.852 [47.04]	2.091 [53.10]	1.534 [38.96]
١	37	2.500 [63.50]	2.732 [69.40]	2.182 [55.42]

Dimensions are in inches [mm]

RECEPTACLE

CONTACTS	Α	В	С
09	0.984 [25.00]	1.213 [30.80]	0.642 [16.30]
15	1.312 [33.32]	1.543 [39.20]	0.969 [24.60]
25	1.852 [47.04]	2.091 [53.10]	1.508 [38.30]
37	2 500 [63 50]	2 732 [69 40]	2 157 [54 80]

